Unlimited Possibilities to Improve the way you Work

We are very excited to announce the releasing of SPARK Forms Builder for SharePoint version (11.0.230.400), which has great improvements and important fixes, such as:

SPARK Forms Builder Release(11.0.230.400)

- Major enhancements on forms performance. Major enhancements on forms •
- designer workspace/canvas (UI/UX). Major enhancements on Rules •
- Design and UI/UX.
- Supporting Anonymous Forms. Supporting Tabular Form De-
- DataTable Control.
- Central Fields Mapping.
- Enhancements on Advanced Repeater control.
- Enhancements on TextArea control.
- Enhancements on SQL Connector control.
- And many more great new enhancements and features, more details.
- Enhancements on CAML Query Builder and Condition Builder

Lookup control.

Enhancements on Advanced

- Support mapping control to builtin controls.
- Enhancements on the attachments feature.
- **Enhancements on SPARK Forms** Web Part.
- plates feature. New important functions.

Enhancements of Email Tem-

- Important fixes.
- Many other enhancement

A new version of **SPARK Workflow** for SharePoint (7.5.50.125) has been

released. This new release has many great features and important fixes,

SPARK Workflow Release (7.5.50.125)

Major enhancements on Start • Enhancements on the Up-Workflow Activity. date/Move/Copy/Delete Item activities. Field Versions Values Activity. Enhancements on the Re-Enhancements on (fx) funcquest Review/Request Aptionality and Dialogs UX/UI.

- Cut/Paste Activities on the workflow canvas.
- Enhancements on the Copy Attachments Activity.
- New Workflow information Feature.
- Do you know? We are developing a new
- (fx) Autocomplete feature. Important fixes.

activities.

proval and Custom Request

- and many more great new enhancements and features, more details.

free to our clients.



Create Anonymous Forms in SharePoint on premise using SPARK Forms Builder See how you can create public

tools and web parts to be provided for

### AREPOINT ON integrate environment and them with your SharePoint on premise's lists and libraries

using SPARK Forms Builder. You can design forms, enable

and users in a couple of minutes.

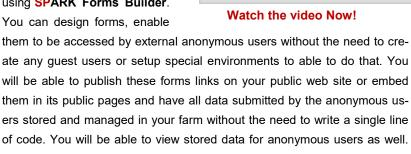
Forms Builder

the right to of each cell presented by three dots [...] or you can control all table rows sizes by

Note: Requires a separate license to run.

forms to be accessed by anonymous users outside your

SharePoint farm



Build a complete hybrid intranet-internet environment for your customers

trols' toolbox and dropped into a cell. The control's size cannot exceed the cell's size; you can merge/split cells to control its width size using the cell actions menu at

Tabular Forms Feature is Available now!

SPARK Forms tabular designer is another way to design your forms using table-based form structure where each control can be dragged from the con-

Creating a Tabular Form Using SPARK

SPARKnit clicking on the View Style [Edit] button in the form's properties. Watch the video Now! The main benefit of having a tabular form is that you can hide/show entire rows and sections and having that area shifted up or down to fill the gap in the form without the need to

retrieve and save data to that list as a master-child method and relation-

Table Title

This control enables users to export its data as PDF, CSV, Word and excel files, print it out and do many other operations on a rows-based

##data##

##data##

##data##

##data##

##data##

##data##

##data##

##data##



ship.

Title

##data##

##data##

##data##

##data##

##data##

##data##

##data##

o --

level.



##data##

##data##

##data##

##data##

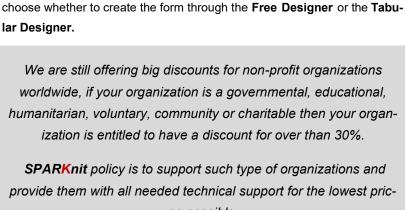
##data##



ceed the cell's size; you can merge/split cells to control its width size using the cell actions menu at the right to of each cell presented by three dots [...] or you can control all table rows sizes by clicking on the View Style [Edit] button in the form's properties. × Design Type

When you create a form for your list/library for the first time, you can

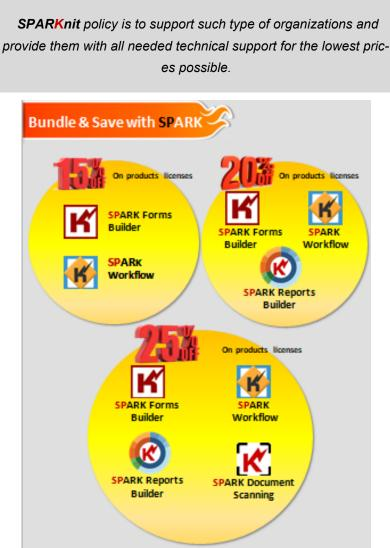
SPARK Forms Tabular Designer is another way to design your forms using table-based form structure where each control can be dragged from the controls' toolbox and dropped into a cell. The control's size cannot ex-



Free Designer



Tabular Designer







**Newsletter Spotlight** 

- **SPARK Workflow** new Release (7.5.50.125)
- Create Anonymous Forms in SharePoint on premise using **SPARK Forms**
- Builder Tabular Forms Feature is Available now! Creating a
- The New Magnificent **DataTable Control!** Create a Dynamic
- A new way of designing

Forms Builder!

- Using Field Versions Val-
- Using **SPARK Forms** Viewer Web Part for Office 365 (Classic and Modern
- Using DataTable Control To Integrate With Other Lists Using SPARK Forms Builder

### our partners for **SPARK Forms & Workflow**

You can sign up for free or paid training courses provided by



and designers with a rich source of

knowledge base on how to use its controls, functions, rules

scripts in order to create a responsive powerful forms for their

SharePoint environment for both

Visit SPARK Community Site and

Top active members of the community who will provides signifi-

on premises and Office 365.

be a member now.

mation will be awarded by getting a special offers, discounts and a free development licenses.

Create a Dynamic

DataTable control query


Activity in SPARK Workf Watch the video Now! See how you can retrieve all ap-

## ues, or a specified number of values, specify how the values would be presented as plan text or HTML, show editor name and date ..etc. Using SPARK Forms

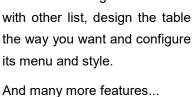
Viewer Web Part for Office 365 (Classic and **Modern Designs)** 

Field Versions Values Activity.

You can retrieve all appended val-



Watch the video Now! Utilize the DataTable control's



please click here.

call +1 (704) 559-5950



# **SPARK Forms Builder** Release (11.0.230.400)

## Tabular Form using **SPARK** Forms Builder

- DataTable control query your forms using **SPARK**
- ues Activity in SPARK Workflow
- Designs)
- Do you know?



cant ideas, solutions and infor-

### See how you can create and design a dynamic DataTable control that retrieves data based on other control value and how you can build a master-child lists integration

using this control, design and con-

**Using Field Versions** Values Activity in

SPARK Workflow

figure it in less than a minute.

Watch the video Now!







features to integrate the form

To remove your name from our mailing list

Questions or comments? Email us at info@sparknit.com